
Estimating the Potential Financial Benefit to Your Business from Adopting EDI

Jan Root, Ph.D.

Doreen Espinoza

Utah Health Information Network




What's It Going to Cost Me?

"it" = implementing the HIPAA transactions

Costs:


- Upgrading your practice management system
- Translator and/or e-connect charge
- How much cost is too much?
- Where are the savings?



UHIN's Challenge

UHIN


- State not-for-profit in Utah
- Operate as a VAN for all health care entities in Utah to pass standardized edata
- Question: How to bring the small provider up to HIPAA?
- Answer: Give the Office Manage a tool to estimate their business' potential savings from moving to e-commerce.



UHIN Cost Comparison Tool


- Available to anyone at:
- www.uhin.com
 - Education
 - Tools
 - UHIN E-Commerce Cost Comparison Tool

Goal: Get a handle on what your practice might save moving to the HIPAA transactions.



Purpose of Spreadsheet

- Assist small providers
 - in understanding the cost of doing the HIPAA administrative actions manually
 - in understanding the possible cost reduction of doing HIPAA transactions semi- or fullyautomated
 - ballpark cost reduction
 - possible impact on net profits



History

- Originally
 - ADA spreadsheet by Dr. Scott Trapp
 - http://www.ada.org/prof/prac/issues/topics/hipaa/ benefits.html
 - Presented to NCVHS
- UHIN liked the idea
 - Developed the spreadsheet for <u>medical</u> providers
 - Took it a couple of steps further
- Collecting data from providers now across Utah.



General Practice Information	Your Information	Automated Process	Increase in Transactions
Number of Visits Per Week	260		
Average Claim Value	\$191.00		
Number of Visits with Insurance per week	147		
Number of visits per week with co-pay	122		
Staff Cost per hour	\$14.00		
Averge number of Eligibility checks in a week	33		66
Average number of claim follow-ups on in a week	44		88
Average number of referrals created	26		26
Average number of Prior Authorizations created	30	_ /	CTV
Amount of time spent to (minutes)	Lain	1 (M 0	
Obtained; Bity on a patient		0.5	0.5
Prepara a con	6	0.5	0.5
Post Payment	11	0.5	0.5
Obtain status of a claim	18	0.5	0.5
Prepare and send a referral	13	2	2
Prepare and send a Prior Authorization	22	15	15
Yearly Cost Estimates			
Eligibility Verification	\$7,607.60	\$200.20	\$400.40
Claims Preparation	\$10,701.60	\$891.80	\$891.80
Account Posting	\$19,619.60	\$891.80	\$891.80
Claim Status Follow-up	\$9,609.60	\$266.93	\$533.87
Referral Prepared	\$4,101.07	\$630.93	\$630.93
Prior Authorization Prepared	\$8,008.00	\$5,460.00	\$5,460.00
Total Yearly Costs	\$59,647.47	\$8,341.67	\$8,808.80
Yearly Savings	\$51,305.80		

Spreadsheet – Part 1 Your Data (white cells)

Data shown is average of all providers surveyed to date

General Practice Information	Your Information
Number of Visits Per Week	260
Average Claim Value	\$191.00
Number of Visits with Insurance per week	147
Number of visits per week with co-pay	122
Staff Cost per hour	\$14.00
Average number of Eligibility checks in a week	33
Average number of claim follow-ups on in a week	44
Average number of referrals created	26
Average number of Prior Authorizations created	30



Spreadsheet – Part 1 Your Data (white cells)

White cells = your data Change to suit your practice situation

Amount of time spent to (minutes)	
Obtain eligibility on a patient	19
Prepare a claim	6
Post a Payment	11
Obtain status of a claim	18
Prepare and send a referral	13
Prepare and send a Prior Authorization	22

Cost of Manual Processes

10 9	Yearly Cost Estimates	
8	Eligibility Verification	\$7,607.60
-	Claims Preparation	\$10,701.60
	Account Posting	\$19,619.60
15	Claim Status Follow-up	\$9,609.60
1	Referral Prepared	\$4,101.07
1	Prior Authorization Prepared	\$8,008.00
	Total Yearly Costs	\$59,647.47


EDI – Reduced Adm Time

General Practice Information		Your Information	Auto	mated Proces	S
Number of Visits Per Week		260			
Average Claim Value		\$191.00			
Number of Visits with Insurance per week		147			
Number of visits per week with co-pay		122			
Staff Cost per hour		\$14.00			
Averge number of Eligibility checks in a week		33			
Average number of claim follow-ups on in a week		44			
Average number of referrals created		26			
Average number of Prior Authorizations created		30			
Amount of time spent to (minutes)					
Obtain eligibility on a patient		19		0.5	
Prepare a claim		6		0.5	
Post a Payment		11		0.5	
Obtain status of a claim		18		0.5	
Prepare and send a referral		13		2	
Prepare and send a Prior Authorization	on	22		15	



Cost Comparison Manual vs EDI


Yearly Cost Estimates			
Eligibility Verification	\$7,607.60	\$200.20	
Claims Preparation	\$10,701.60	\$891.80	
Account Posting	\$19,619.60	\$891.80	
Claim Status Follow-up	\$9,609.60	\$266.93	
Referral Prepared	\$4,101.07	\$630.93	
Prior Authorization Prepared	\$8,008.00	\$5,460.00	
Total Yearly Costs	\$59,647.47	\$8,341.67	
Yearly Savings	\$51,305.80		



Variations by Provider Type


- General Practice
 - High volume, low dollar
 - ~10-15% eligibility checks (low)
 - No automatic posting of payments
 - Low # of claim status checks
 - Low # of referrals and prior authorizations

- Mental Health
 - 100% eligibility check
 - No auto-posting
- HMO practice
 - High # of prior auths
 - Some auto-posting
- Hospitals
 - High claims
 - High dollars
 - Eligibility varies
 - Some auto-posting




Savings Varies

- Eligibility:
 - Reduce time spent on hold
 - Increase the number of eligibility checks (reduces your financial risk)
- Remittance Advice
 - Automatic Posting: enormous potential saver for providers
- Claim Status
 - Reduce time spent on hold
 - Increase the number of claim status checks



HIPAA Benefits

- General Practice
 - Reduce time preparing/sending claims
 - Increase the # of eligibility checks
 - Increase the # of claim status checks
 - Reduced time for referrals and prior authorizations
- Mental Health
 - Reduce staff time in eligibility checks
- HMO
 - Standardize prior auths
- All providers
 - Automatic posting is now a viable option



Try it Yourself!

- www.uhin.com
 - Education
 - Tools
- If you want to participate in UHIN's provider survey, email Doreen
 - despinoza@uhin.com
 - Data collection now (before HIPAA) and in a year or so (after HIPAA)