

Are We There Yet? Tales from the Field

10th National Pay For Performance Summit


March 2, 2015

Jill Yegian, Ph.D.

Where is "There"?

Institute of Medicine, 2001





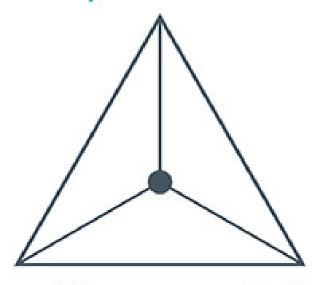


Where is "There"?

Institute for Healthcare Improvement, 2007

The IHI Triple Aim

Population Health



Experience of Care

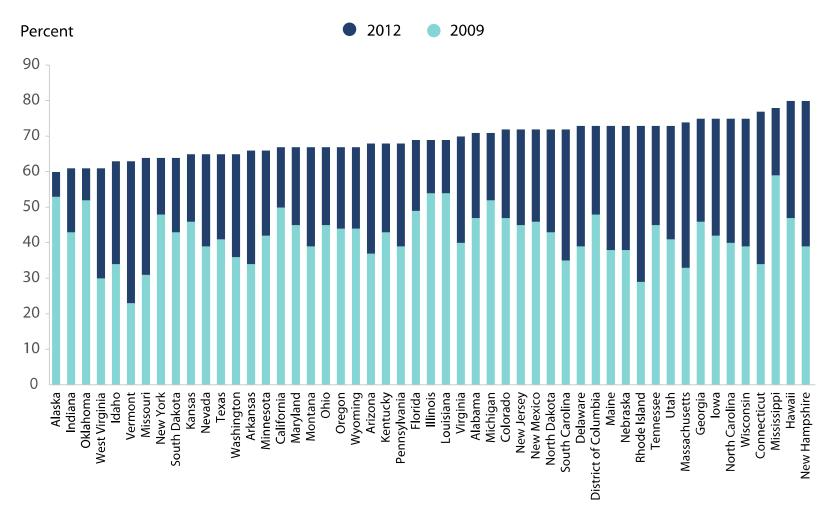
Per Capita Cost



Are we there yet?



Exhibit 6. Children Ages 19–35 Months Who Received All Recommended Doses of Seven Vaccines, 2009 vs. 2012

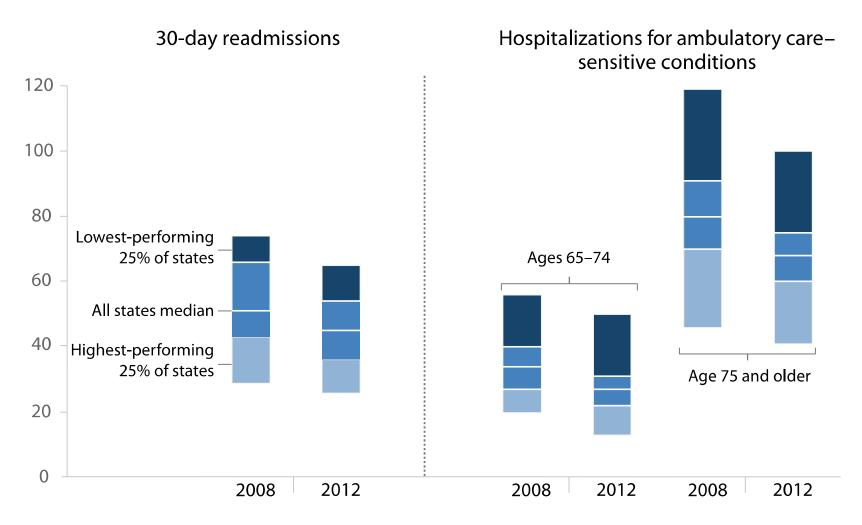


Note: Recommended vaccines are the 4:3:1:3:3:1:4 series, which includes \geq 4 doses of DTaP/DT/DTP, \geq 3 doses of poliovirus vaccine, \geq 1 doses of measles-containing vaccine, full series of Hib (3 or 4 doses, depending on product type), \geq 3 doses of HepB, \geq 1 dose of varicella vaccine, and \geq 4 doses of PCV.

Data: 2009 and 2012 National Immunization Surveys (NIS).

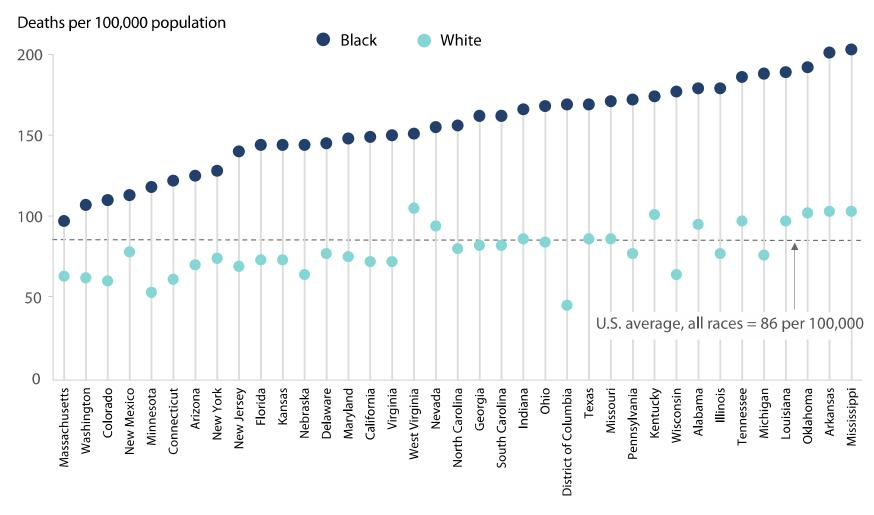
Source: Commonwealth Fund Scorecard on State Health System Performance, 2014.

Exhibit 9. 30-Day Readmissions and Potentially Avoidable Hospital Admissions Among Medicare Beneficiaries, 2012



Data: Medicare claims via Dec. 2013 IOM/CMS Geographic Variation Database. Source: Commonwealth Fund Scorecard on State Health System Performance, 2014.

Exhibit 16. Mortality Amenable to Health Care by Race, State Variation, 2009–10

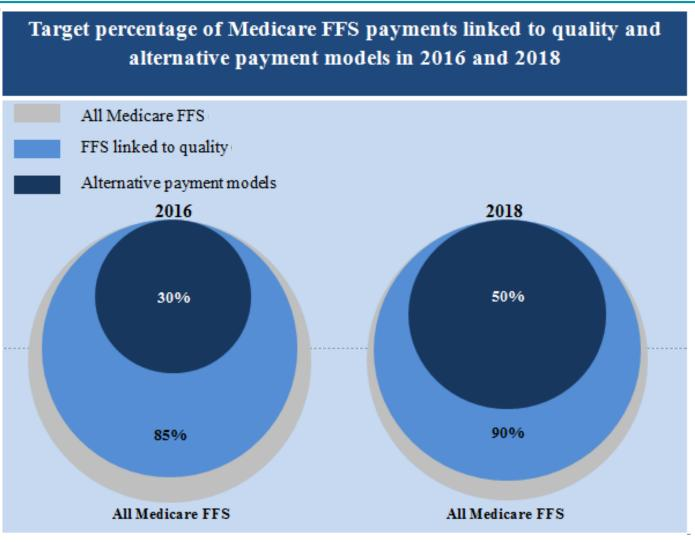


Notes: Data for Black population are not available for Alaska, Hawaii, Idaho, Iowa, Maine, Montana, New Hampshire, North Dakota, Oregon, Rhode Island, South Dakota, Utah, Vermont, or Wyoming. States are arranged in rank order based on black mortality.

Data: 2004–05 and 2009–10 National Vital Statistics System (NVSS) mortality all-county micro data files.

Source: Commonwealth Fund Scorecard on State Health System Performance, 2014.

HHS: "Better, Smarter, Healthier"





CMS Fact Sheet: Better Care. Smarter Spending. Healthier People: Paying Providers for Value, Not Volume, January 26, 2015

HHS Strategies



Incentives

- ACOs, bundled payment
- Specialty care, e.g. oncology



Integration

- Transitional care, readmissions
- Transforming
 Clinical Practice



Information


- Interoperability --ONC 10-year vision
- Transparency



Burwell, NEJM 2015

IHA's P4P: are we there yet?







10 **Plans**















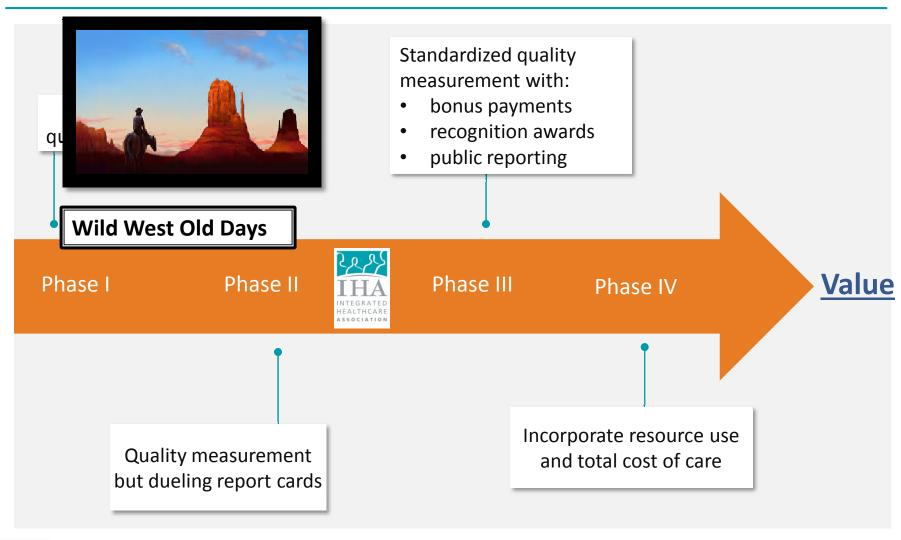
9 Million Californians



SHARP.



Evolution of P4P in California





Recent Milestone: Paying for Value



Value Based P4P



Recent Milestone: Recognizing Value

- Distinct departure from the past 11 years of awards based solely on quality
- Performance ranking in the top 50% for each of three domains: clinical quality, patient experience, and total cost of care
- Only 11 awards in 2014






Upcoming Milestone: Reporting Value



- Planning to publicly report total cost of care alongside the quality ratings now available at the OPA website
- Targeting late 2015
- Working through details, committed to transparency



And the road continues . . .





Sessions to help you get there



IHA: Anti-Aging Properties





Stanford: finally, an updated photo



