Oncology Case Rate (OCR) Bundle Payment System: Six-Year Program Results



Larry Strieff, MD Specialty Medical Director Hematology Oncology Division Chief

Khanh Nguyen, PharmD Vice President, Pharmacy Services and Population Health

> Hill Physicians Medical Group March 1, 2018

Hill Physicians Medical Group





Independent Physician Association founded in 1984
Provider network: 4,100 providers and consultants

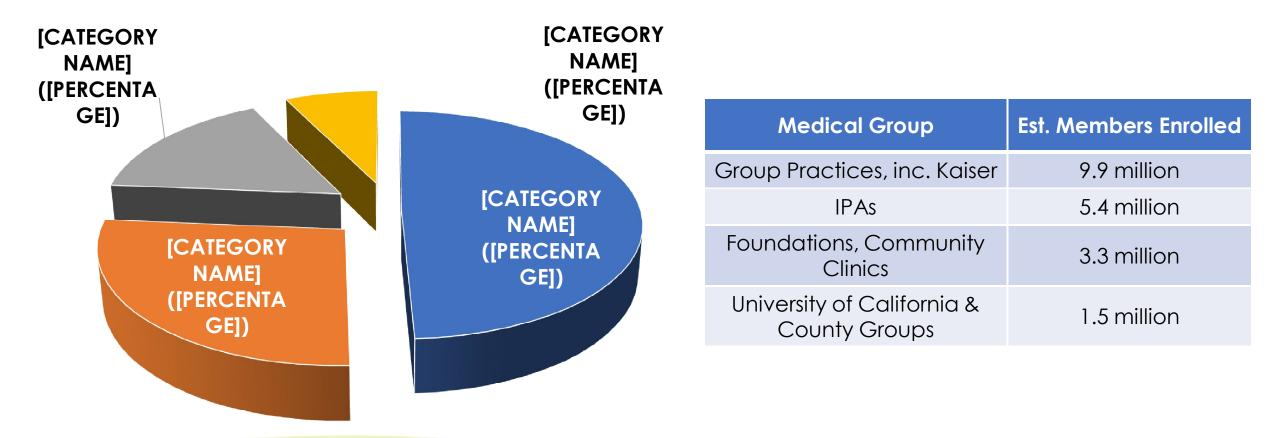
- 1,100 Primary Care
- 3,000 Specialists (170 Oncologists)

Service the Northern California area

- 405,000 Members
- 5 Regions 10 Counties



California Medical Group Marketplace: 2017 HMO Enrollment



Cattaneo & Stroud, Inc. "The Active California Medical Group Market." Data as of March 15, 2017. Accessed at http://cattaneostroud.com/ on Feb. 9, 2018.



Mutual Sustainability Through Alignment of Incentives



The Model Two Linked Modules - Act as Checks & Balances



Case Rate Payments

Cancer dx are grouped

Paid monthly

Providers bear some risk

Stop loss program protects providers

CALCULATED TO BE EQUIVALENT TO 100% FFS



Quality Management Program

Clinical Quality

Patient Experience

Provider Satisfaction

Utilization

OPPORTUNITY FOR ADDITIONAL 10% INCENTIVE

Case Rate portion is best described as a **prospective variable contact cap by cohort**



Quality Management Program (QMP)

QMF	P Domains	Description
Clinic	cal Quality	Subset of 13-24 ASCO QOPI core measures
	nt Experience & cian Satisfaction	 Press Ganey[®] Internally developed referring PCP satisfaction survey
Utilizc	ation	 IP bed days ED visits Infusion Center Use Chemo Initiation
OPPORTUNITY FOR ADDITIONAL 10% INCENTIVE		These are NEW dollars that previously were not available to the oncologists



Two Key Program Features

Stop Loss

- Protects for new drugs during current case rate year
- No drug exclusions
- No prior authorizations

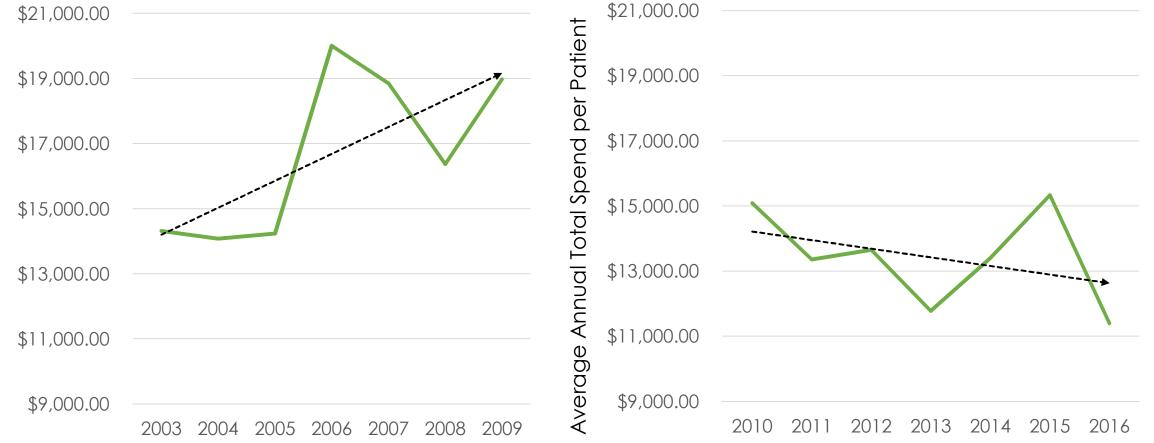
Annual Recalibration

- Provides longer term protection
- Adjusts for use of newer agents

Overall Resource Use: Breast Cancer

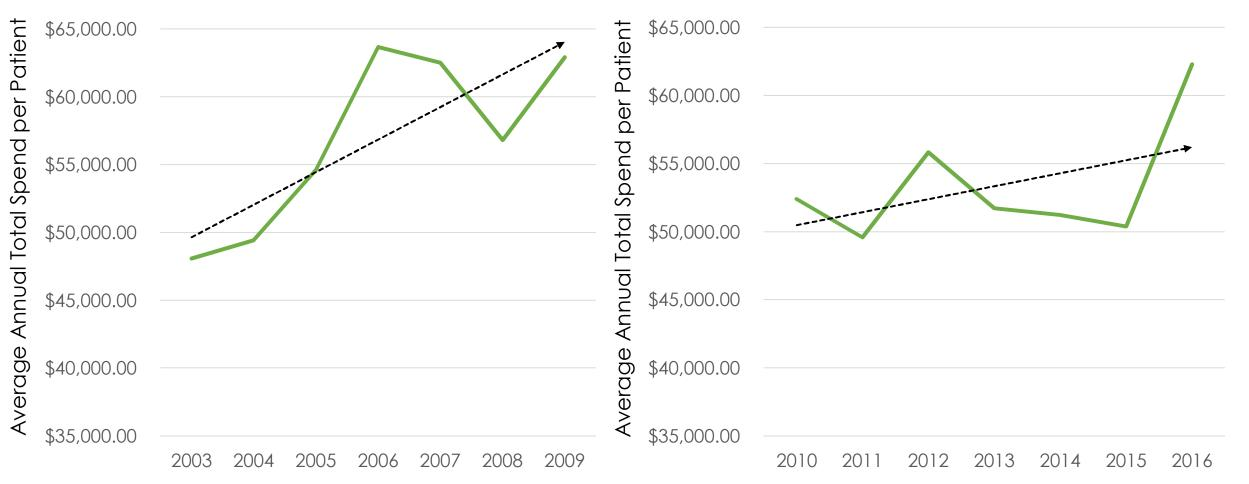
Practice <u>Before</u> OCR Implementation

Practice After OCR Implementation



Overall Resource Use: All Cancers

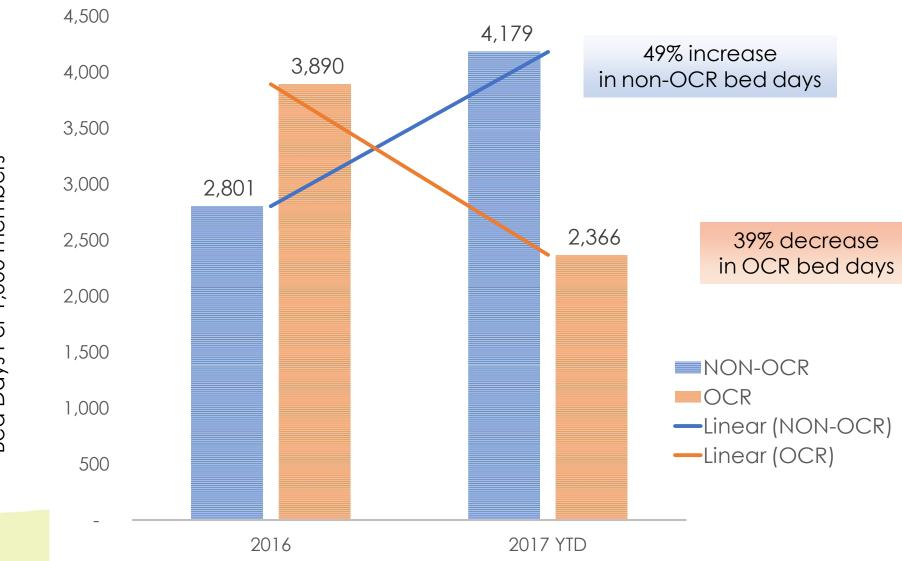
Practice <u>Before</u> OCR Implementation



Practice After OCR Implementation

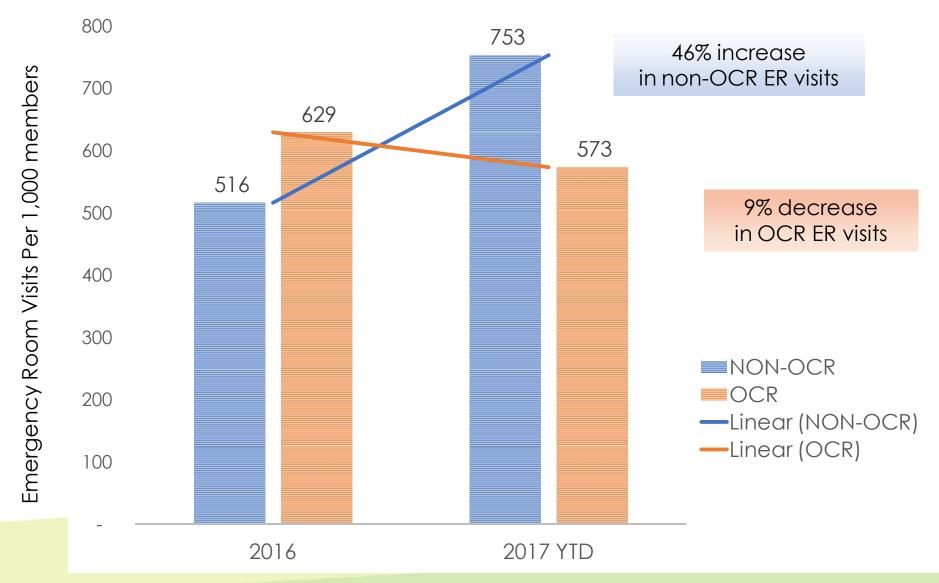
Inpatient Bed Days Per 1,000: Oncology Case Rate-Eligible Patients Only





Emergency Room Visits Per 1,000: Oncology Case Rate-Eligible Patients Only





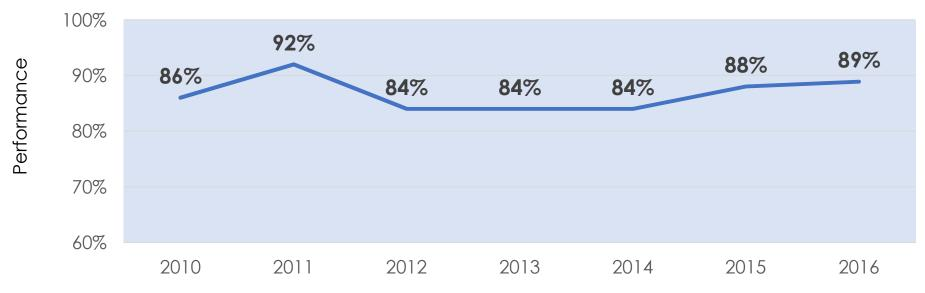
Clinical Quality of Care: Performance on 13-30 ASCO QOPI Measures



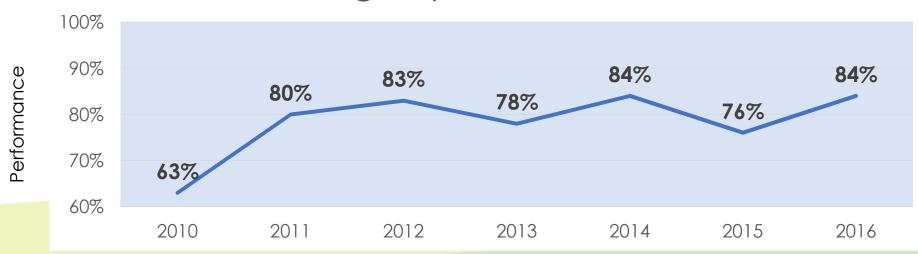


Patient Satisfaction





<u>Referring</u> Physician Satisfaction





Oncology Case Rate Program: Observations

Cost Savings

• Decrease in total spend per patient

Better Utilization, Quality

- Decrease in bed days
- Decrease in ER visits
- Increase in ASCO clinical performance

High Satisfaction

- Persistent high levels of patient satisfaction
- Improved referring provider satisfaction