

# Collecting and Using 3<sup>rd</sup> Party Data for Effective Monitoring

#### **Transparency and 3rd Party Compliance Requirements**

**November 10, 2009** 

#### LIFE SCIENCES ADVISORY SERVICES









© Huron Consulting Services LLC. All rights reserved.

## **Today's Speakers**

Debjit Ghosh
Managing Director
Huron Consulting Group
dghosh@huronconsultinggroup.com
(646) 277 8836

Eve Costopoulos
Vice President, Global Compliance
Schering-Plough Corporation
eve.costopoulos
(908) 473 4180

John Poulin
Solutions Architect
Huron Consulting Group
jpoulin@huronconsultinggroup.com
(518) 951 9302



## The Unintended Consequences of Disclosure

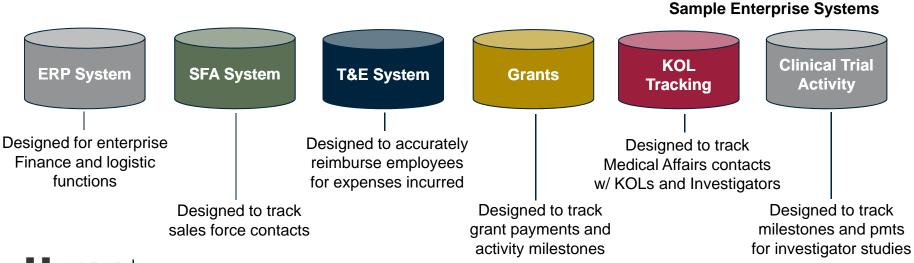
#### **Understanding Your Data**

- Disclosure is forcing the industry to assess its internal procedures for engaging and compensating healthcare professionals (HCPs).
- As enterprise level data on direct and indirect payments are collected and disclosed, manufacturers face potential scrutiny from various entities:
  - Regulatory Agencies
  - Enforcement Authorities
  - Customers
  - Business Partners
  - Public
- Manufacturers must preemptively analyze information before making disclosures:
  - Ensure accuracy and completeness
  - Identify potential business risk
  - Assess "downstream" compliance risk

## **Developing a Compliance Framework for Data**

#### Implementation of Quality Standards

- Data can only be as good as the standards under which it was collected.
- Develop a data governance strategy for all enterprise systems, third-party systems, and reference data sources that has a focus on regulatory compliance requirements:
  - Availability;
  - Usability;
  - Integrity; and
  - Security.
- Identify the key stakeholders needed to support the initiative (e.g., Compliance, IT, Procurement, Marketing, Clinical, etc.).



## The Data Landscape

#### **Managing Your Data Sources**



Travel & Expense
Accounts Payable
Sales Force Automation
Grants
KOL Tracking
Clinical Trial Activity

Third-Party Data

Speaker Programs
Advisory Boards
Patient Advocacy
Meeting Management

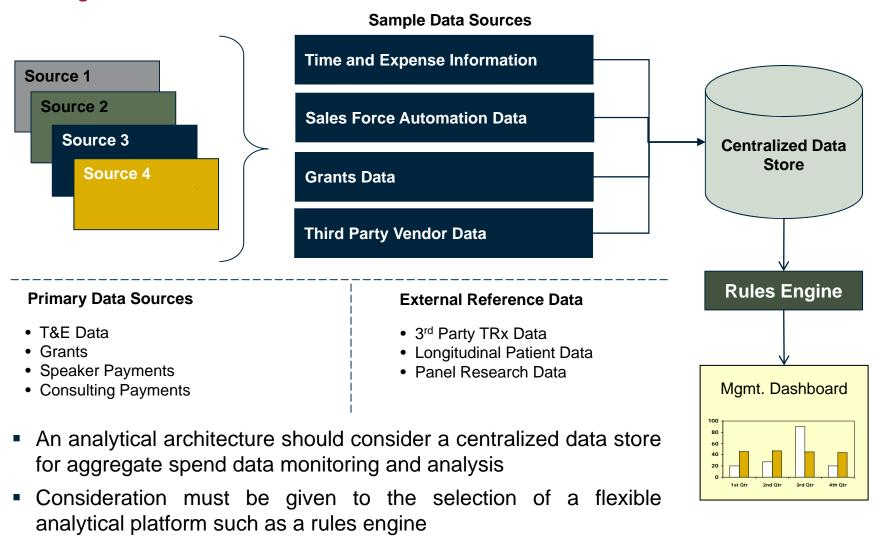
Reference Data

HCP Master HCO Master Affiliations Master

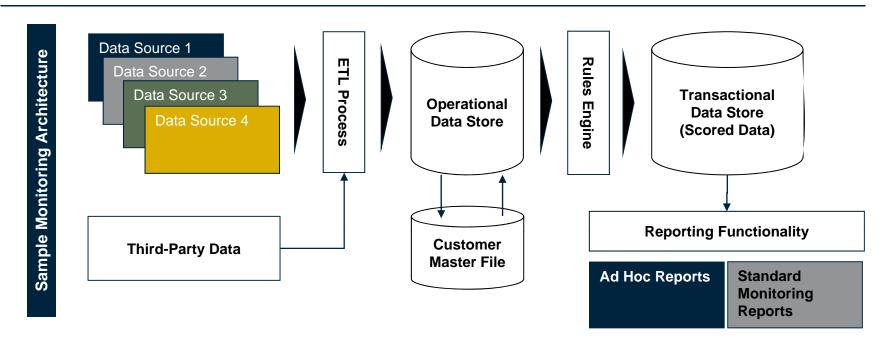
- The data governance strategy must be implemented across all enterprise systems, third-party data sources, and reference data sources in the organization.
- The strength of an organization's spend reporting framework is as good as the "weakest link" in the process (internal and external sources)

## **Developing an Analytical Architecture**

#### **Building an Data Infrastructure**



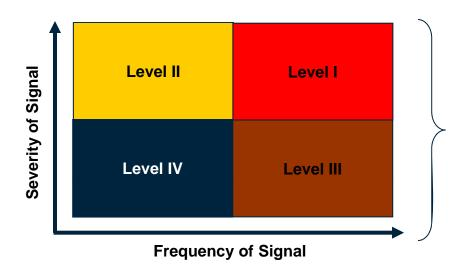
## Scaling an Architecture Built to Support Aggregate Spend Tracking



- Most organizations have developed a framework for State Reporting and Sunshine Act provisions that can likely be leveraged for monitoring and analytics.
- Companies should consider how the existing architecture can be scaled based on the needs of broad based analytics and monitoring objectives.
- Various levels of reporting functionality can be incorporated into the architecture through existing reporting applications (e.g., Cognos, Business Objects, etc.) to accommodate both standard reporting and ad hoc reporting needs.

## **Developing a Framework of Predictive Analytics**

#### **Integrating Core Transactional Datasets to Develop Risk-Based Scores**



#### **Developing a Risk Based Scoring Mechanism**

By developing a risk-based weighting to various types of transactional signals, a broad predictive model can be developed to identify specific brands, sales teams, districts, or individuals responsible for transactions that have caused a threshold alert to be created. Based on the level of the alert, a secondary review could be initiated based on the level of the transaction.

Threshold Score =  $W_1(A) + W_2(B) + W_3(C) + W_4(D)$ 

- Companies could use its experience with compliance monitoring and investigations to develop risk based scores that are good indicators of predictive risk for issues such as "off-label" messaging or promotional quality.
- The models could score individual employee transactions and physician behaviors based on pre-assigned values weighted for the individual's activity.
- The transactions would typically be aggregated and analyzed through a predictive model. The model would then create a risk alert based on the severity of the score.

## **Developing Various Levels of Monitoring Models**

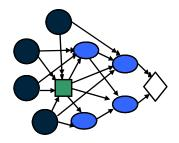
An Iterative Approach to Development and Implementation

Develop HCP Level
Decision Models
at the Channel Level

Create Risk Curves
Based on Specific
Tolerance Thresholds

Roll-up Channel Models Into Strategic Risk Management Model & Optimize for Alerts

Providing Predictive
Analytics to Address
Key Monitoring
Objectives



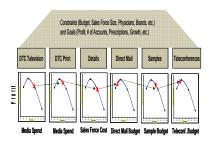
Determines risk sensitivity to channel tactics

Captures the action-reaction dynamic of activities that may influence HCP behavior



Map field and home office actions to identify potential risk thresholds

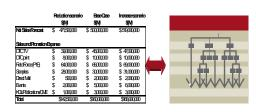
Allows for the application of multiple factors on a weighted basis



Captures interaction effects of channel tactics

Addresses carryover effect from various channels

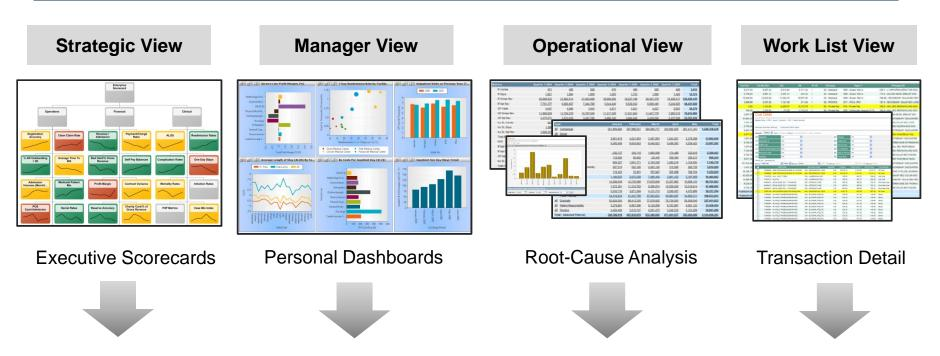
Derives strategic level activity reports



Strategic to tactical linkage enables guidance and optimization of Risk alerts

Creates optimized monitoring reports by objective

## **Developing Templates and Reports**



- In developing the longer-term vision for data driven monitoring, the appropriate architecture can allow companies to use various levels of reporting and analytics across the organization to address needs ranging from compliance to operations (e.g., spend optimization, field force management, etc.).
- A flexible platform would allow an organization to set user based access to control the usage of data and ensure appropriate application of the information by the user.

## **Text Mining / Analytics for Risk Management**

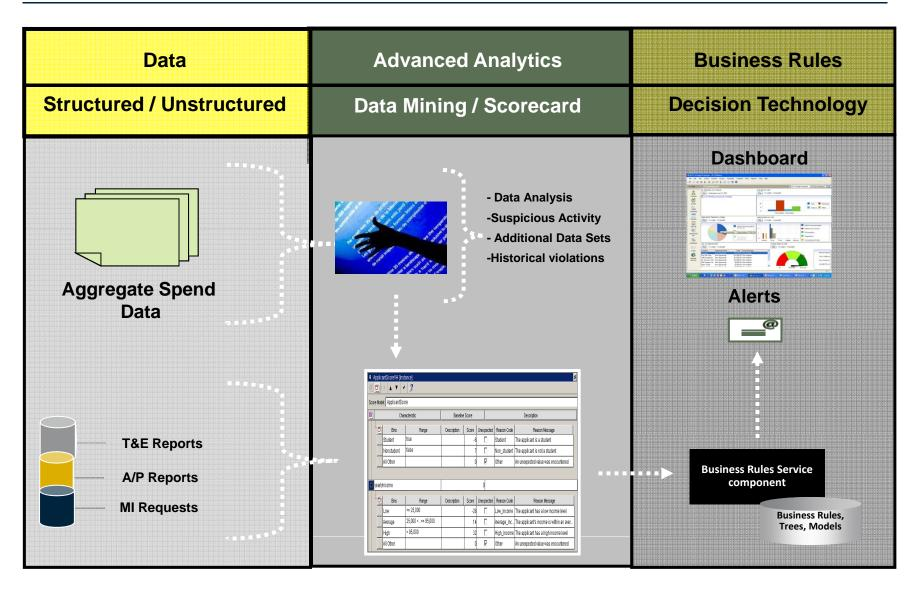
#### Text Mining Can Broaden Compliance Monitoring to Other 3<sup>rd</sup> Party Sources

#### Advanced text mining technology can:

- Leverage vectors to automatically identify predictive patterns in unstructured data
- Identify previously unknown word associations that are predictive of a particular outcome
- Improve predictive model performance of off-label promotions
- Provide "reason codes" that structured data cannot and tailor treatment business rules for alerts
- Create models not supported by structured data
- Identify trends not easily seen in structured data
- Search for missing/inconsistent data
- Gain behavioral insight



## **Information Driven Business Decisioning**





Experience. **Redefined.**™

LIFE SCIENCES ADVISORY SERVICES